branch coupling



enclosures:

size "44.27" size "57.27"

- degree of protection IP65 (according to EN 60529)

1 branch-off T-BOX coupling



1 branch-off T-BOX coupling to be fitted on DIN rails



description

for 2 **(a)** hoods with lever and gasket "44.27" size and one housing "44.27" **(a)** size

for 2 **O** hoods with lever and gasket "44.27" size and one housing "57.27" **O** size

for 2 Θ hoods with lever and gasket "44.27" size and one housing "44.27" Ω size

for 2 **(9)** hoods with lever and gasket "44.27" size and one housing "57.27" **(4)** size

How to use the CYG 06H branch coupling

The cables are branched off by using the CYG 06H coupling in the 1 or 2 branch-off versions.

Multi-pole inserts "44.27" size can be fitted inside the two side recesses.

The entire unit can be used with one lever hoods complete with connector inserts.

The front faces can be fitted with "44.27" and/or "57.27" size bulkhead housings.
The coupling may also be used as an adapter by

using a combination of different insert versions.

The CHC 06 LG cover may be used to close the

The CHC 06 LG cover may be used to close the coupling side faces.

In the branch-offs, the CSS series dual spring terminal inserts allow two wires to be connected without having to fit additional terminals inside the coupling.

part No.

CYG 06H06

CYG 06H10

dimensions in mm

CYG...H06 / H10

Legend:

CYG 06H06D

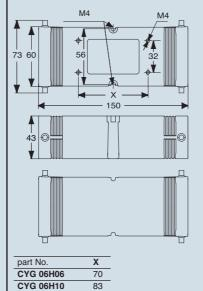
part No.

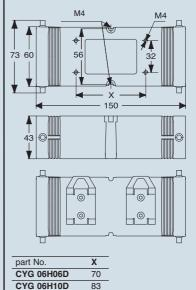
CYG 06H10D

dimensions in mm

.....

CYG...H06D / H10D





Type

8 4/4X/12

A bulkhead mounting housings hoods with lever and gasket (LG) Θ part No. CYG 06H06 06 06 CYG 06H10 10 06 CYG 06H06D 06 06 CYG 06H10D 10 06

dimensions shown are not binding and may be changed without notice

branch coupling



enclosures:

size "44.27"

size "57.27"

- degree of protection IP65

(according to EN 60529)

2 branch-off T-BOX coupling



2 branch-off T-BOX coupling



description part No. part No.

CYG 06H0610

CYG 06H1006

for 2 **©** "44.27" size hoods with lever and gasket and 1 "44.27" **③** size fixing side housing and one "57.27" **③** size housing

for 2 **(a)** "44.27" size hoods with lever and gasket and 1 "57.27" **(a)** size fixing side housing and one "44.27" **(a)** size enclosure

for 2 **©** "44.27" size hoods with lever and gasket and two "44.27" **①** and **③** size housing

for 2 **@** "44.27" size hoods with lever and gasket and two "57.27" **@** and **@** size housing

How to use the CYG 06H branch coupling

coupling in the 1 or 2 branch-off versions.

complete with connector inserts.

"57.27" size bulkhead housings.

two side recesses.

The cables are branched off by using the CYG 06H

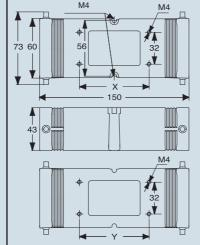
Multi-pole inserts "44.27" size can be fitted inside the

The entire unit can be used with one lever hoods

The front faces can be fitted with "44.27" and/or

The coupling may also be used as an adapter by using a combination of different insert versions.

dimensions in mm



CYG...H0610 / H1006 and CYG...H0606 / H1010

CYG 06H0610 83 7 CYG 06H1006 70 8 CYG 06H0606 70 7
CYG 06H0606 70 7
CYG 06H1010 83 8

CYG 06H0606

CYG 06H1010

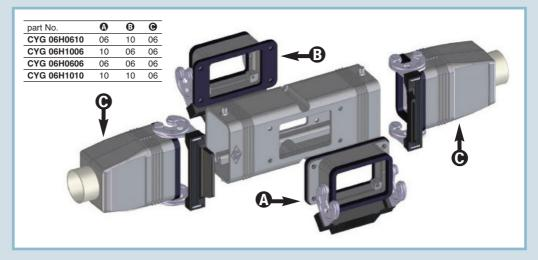
The CHC 06 LG cover may be used to close the coupling side faces. In the branch-offs, the CSS series dual spring

In the branch-offs, the CSS series dual spring terminal inserts allow two wires to be connected without having to fit additional terminals inside the coupling.

Legend:

- bulkhead mounting housings
- bulkhead mounting housings
- Ohoods with lever and gasket (LG)





dimensions shown are not binding and may be changed without notice