


CDSH - SQUICH® series

Spring connection contacts with actuator button







CDSH - SQUICH® series

Spring connection contacts with actuator button


Inserts series: CDSH

Inserts series

In this layout the wires are connected to the socket and plug insert contacts by means of a **spring terminal with actuator button**.

This type of connection offers the following advantages:

- > no special wire preparation (other than stripping);
-) it offers an excellent fastening solution and a great resistance to strong vibrations;
-) it allows the use of rigid and flexible wires with cross-sections between 0,14 and 2,5 mm² (AWG 26 - 14);
- for wires with crimped ferrule, usable section: up to 1,5 mm² (AWG 16);
- > a screwdriver with a 0,5 x 3,5 mm blade is the only tool required to remove the wire from the contact;
-) the profile of the actuator button allows them section of a test probe.



- Polarities shown in brackets may be achieved by using two inserts in their own double sized housings.
- Please check the insert load curves to establish the actual maximum operating current according to the ambient temperature.

No. of poles 1)	main contacts + 🕀	9, 18, 27, 42, (54), (84)
	auxiliary contacts	
rated current ²⁾		10A
EN 61984 pollution degree 3	rated voltage	400V
	rated impulse withstand voltage	6kV
	pollution degree	3
EN 61984 pollution degree 2	rated voltage	400V/690V
	rated impulse withstand voltage	6kV
	pollution degree	2
contact resistance		≤ 1 mΩ
insulation resistance		≥ 10 GΩ
ambient temperature limit	min	-40
(°C)	max	+125
degree of protection	with enclosures	IP65, IP66, IP67, IP68, IP69K (according to type)
	without enclosures	IP20
conductor connections		spring
conductor cross-section	mm²	0,14 - 2,5 (for wires with crimped ferrule, usable section: up to 1,5 mm ²
	AWG	26 - 14 (AWG 16 with crimped ferrule)
mechanical endurance (rating cycles)		≥ 500

CDSH

	Step 1 deep insertion of the conductor (with its insulation removed) in its own round seat
	Step 2 press the actuator button to close the terminal
	Reopening
0,5x3,5	mm


CDSH - SQUICH[®] series

Spring connection contacts with actuator button

The new CDSH series "SQUICH®" (with spring and actuator button), the logical evolution of the CDS series, is characterized by the following advantages:

- Greater pole density as compared to existing connector with screw terminals.
- Reduced inserts preparation and cabling times.
- Cabling tool is not necessary.
- Quick identification of wired and non-wired terminals.
- Terminals already open and ready for conductor clamping.
- Option to use wires up to 2,5 mm².

The continuous demand for a greater number of poles and of smaller dimensions has led to the design and manufacture of the new CDSH series, which offers single connectors with a maximum number of 84 poles that occupy the same space of standard connectors with screw/spring connection.



Each of the spring terminals has an actuator button, suitably shaped and incorporated in the cavity. When this button is pressed, it triggers the closure of the spring device of the corresponding terminal, safely and reliably connecting the conductor to its respective electric contact in the connector.


The actuator buttons are supplied lifted, in the "open terminal" position and are easily distinguisheable by the **orange colour which makes them stand out from the insulating body of the connector**.

The advantage of such an **exclusive solution** is that the **actuators disappear completely within the body of the connector**, making it easy to identify terminals not yet closed and eliminating possible obstacles to the movement of the conductors during installation and maintenance.

In this manner during the cabling phase the **need for a tool to activate the terminal is completely eliminated** and **a simple operation** is all you need to make the connection.

CDSH - SQUICH® series

Spring connection contacts with actuator button



CDSH series - Coding with CR CDS pins

It is possible to insert in the front area the new CR CDS coding pin that enables the polarisation of inserts in a wide range of combinations.

This means that it is possible to install side by side identical connectors with different functions.

The new CR CDS coding pins can also be used in combination with other CR 20 / CRM / CRF / CR 72 metal pins instead of insert fixing screws in order to increase the number of possible combinations.

Each position of the coding pin <u>used on the female insert</u> must correspond to an <u>unused position on the male insert</u>.

The required number of coding pins, depending on the size of connectors, and the maximum number of possible codings is shown in the following table.

Size of	Slots for coding pins	Required	Possible codings
connectors	(M) = male insert	coding pins for	
	(F) = female insert	each coupling	
9P+⊕	3 (M) + 3 (F)	3 2 (M) + 1 (F)	3
18P+⊕	6 (M) + 6 (F)	6 3 (M) + 3 (F)	20
27P+⊕	9 (M) + 9 (F)	9 5 (M) + 4 (F)	126
42P+⊕	14 (M) + 14 (F)	14 7 (M) + 7 (F)	3.432

CDSH series can be used with the whole range of ILME enclosures

CLASS Standard		BIG Large and modular	EMC
V-TYPE IP67		W-TYPE Aggressive environments	CENTRAL LEVER
T-TYPE Insulating	3	HYGIENIC T-TYPE/H T-TYPE/C	IP68

CDSH 9 poles + 🖶 1	10A - 400V Se
enclosures: size "44.27" page: C-TYPE IP65/IP66 240 - 243 C7 IP67, single lever 274 V-TYPE IP65/IP66, single lever 280/284 - 286 BIG hoods 304 - 306 T-TYPE IP65 insulating 326 - 327 T-TYPE / W IP66 insulating 336 - 337 HYGIENIC T-TYPE / H IP66/IP69 350 - 351 HYGIENIC T-TYPE / C IP66/IP69, -50 °C 358 - 359 W-TYPE for aggressive environments 373 EMC 392 central lever 404 - 405 IP68 420 - 423 LS-TYPE 450 - 451 panel supports: page: COB 462 - 463	inserts, spring terminal connections
refer to catalogue page CN.16	3 rd QUARTER 2016
description spring terminals with actuator button female inserts with female contacts male inserts with male contacts - characteristics according to EN 61984: 10A 400V 6kV 3 10A 400V 6kV 2 - insulation resistance: ≥ 10 GΩ - ambient temperature limit: -40 °C +125 °C - made of self-extinguishing thermoplastic resin UL 94 V0 - mechanical life: ≥ 500 cycles - contact resistance: ≤ 1 mΩ - for maximum current load, see the following load curves inserts	CDSHF 09 CDSHM 09 dimensions in mm
	 contacts side (front view) F M Image: Contact of the section of the s
CR CDS coding pin 3,8 12 12 12 12 12 12 12 12	SQUICH® connections ① ② Peopening

(

0,5x3,5 mm

SQUICH®

dimensions shown are not binding and may be changed without notice

CDSH 18 poles + 🕀	10A - 400V S
enclosures: size "57.27" page: C-TYPE IP65/IP66 244 - 249 C7 IP67, two levers 275 V-TYPE IP65/IP66, single lever 281/288 - 291 BIG hoods 308 - 311 T-TYPE IP65 insulating 328 - 329 T-TYPE / W IP66 insulating 338 - 339 HYGIENIC T-TYPE / H IP66/IP69 .50 °C 360 - 361 W-TYPE for aggressive environments .374 EMC .393 central lever 406 - 407 IP68 .424 - 427 LS-TYPE .452 - 453 panel supports: page: COB .462 - 463 refer to catalogue page CN.16	inserts, spring terminal connections silver plated contacts interval of the second sec
description	part No.
spring terminals with actuator button female inserts with female contacts male inserts with male contacts	CDSHF 18 CDSHM 18
 characteristics according to EN 61984: 10A 400V 6kV 3 10A 400V/690V 6kV 2 insulation resistance: ≥ 10 GΩ ambient temperature limit: -40 °C +125 °C made of self-extinguishing thermoplastic resin UL 94 V0 mechanical life: ≥ 500 cycles contact resistance: ≤ 1 mΩ for maximum current load, see the following load curves inserts 	dimensions in mm
CR CDS coding pin 4 3.8 1 12 12 12 12 12 12 12	SQUICH® connections ① ② Reopening

dimensions shown are not binding and may be changed without notice

10

SQUICH®

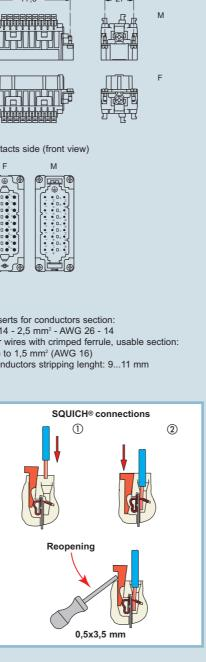
0,5x3,5 mm

CDSH 27 poles + ⊕	10A - 400V
enclosures: size "77.27" page: C-TYPE IP65/IP66 250 - 256 C7 IP67, two levers 276 V-TYPE IP65/IP66, single lever 282/292 - 295 BIG hoods 312 - 315 T-TYPE IP65/IP66 insulating 330 - 331 T-TYPE IP65/IP66 insulating 330 - 331 T-TYPE IP65 insulating 340 - 341 HYGIENIC T-TYPE / H IP66/IP69 354 - 355 HYGIENIC T-TYPE / C IP66/IP69, -50 °C 362 - 363 W-TYPE for aggressive environments W-TYPE for aggressive environments 375 EMC 394 central lever 408 - 409 IP68 428 - 431 LS-TYPE 454 - 455 panel supports: page: COB 462 - 463	inserts, spring terminal connections silver plated contacts Figure Contacts Figure Contacts Fi
description	part NO.
spring terminals with actuator button female inserts with female contacts male inserts with male contacts	CDSHF 27 CDSHM 27
 characteristics according to EN 61984: 10A 400V 6kV 3 10A 400V/690V 6kV 2 insulation resistance: ≥ 10 GΩ ambient temperature limit: -40 °C +125 °C made of self-extinguishing thermoplastic resin UL 94 V0 mechanical life: ≥ 500 cycles contact resistance: ≤ 1 mΩ for maximum current load, see the following load curves inserts 	dimensions in mm 77,5 77,5 F Contacts side (front view) F M M Contacts side (front view) F M M M Contacts side (front view) F M Contacts side (front view) F M Contacts side (front view) F M Contacts side (front view) F Contacts side (front view) Contacts side (front view) C

CR CDS coding pin



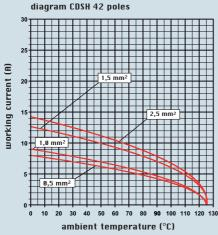
dimensions shown are not binding and may be changed without notice





CDSH	42 poles +	· 🕀 10	A - 400V
enclosures: size "104.27"			erts, ing terminal connections
C7 IP67, two lever V-TYPE IP65/IP66, BIG hoods T-TYPE IP65 insul T-TYPE / W IP66 in HYGIENIC T-TYPE / HYGIENIC T-TYPE / W-TYPE for aggress EMC central lever IP68 LS-TYPE	258 single lever 283/29 ating 331 nsulating 34 H IP66/IP69 35 C IP66/IP69, -50 °C 36 sive environments 41 43 45	277 6 - 299 6 - 319 2 - 333 2 - 343 6 - 357 4 - 365 376 395 0 - 412 2 - 435	silver plated ontacts
		page: 2 - 463	
refer to catalogue pa	age CN.16	5	QUANTE
description		part f	No.
spring terminals with a female inserts with fer male inserts with male	male contacts		HF 42 HM 42
 made of self-extinguis mechanical life: ≥ 50 contact resistance: ≤ for maximum current inserts 	3 6kV 2 $\therefore \ge 10 \text{ G}\Omega$ \Rightarrow limit: -40 °C +125 °C shing thermoplastic resin 00 cycles $\le 1 \text{ m}\Omega$ load, see the following load 42 poles 1.5 mm²	ad curves cont	Asions in mm 104 104 104 104 104 104 104 104
CR CDS coding pin	~		SQUICH® connect

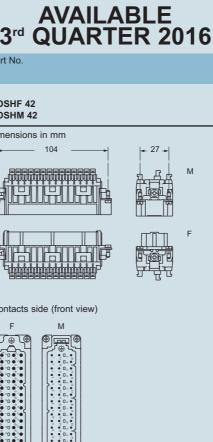
- ambient
- made of s
- mechanic
- contact re
- for maxim inserts



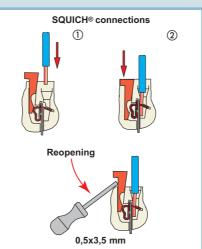




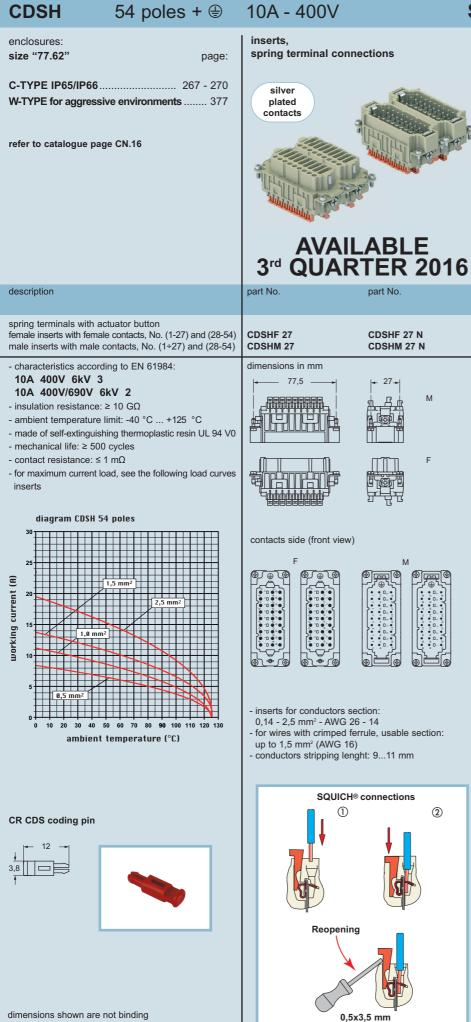
dimensions shown are not binding and may be changed without notice



- sable section:
- 11 mm

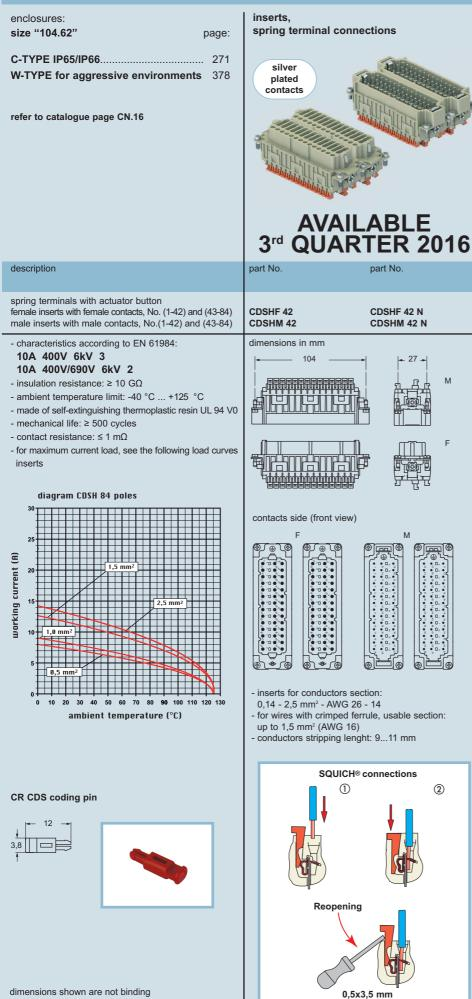






SQUICH®

dimensions shown are not binding and may be changed without notice



84 poles + 🕀

CDSH

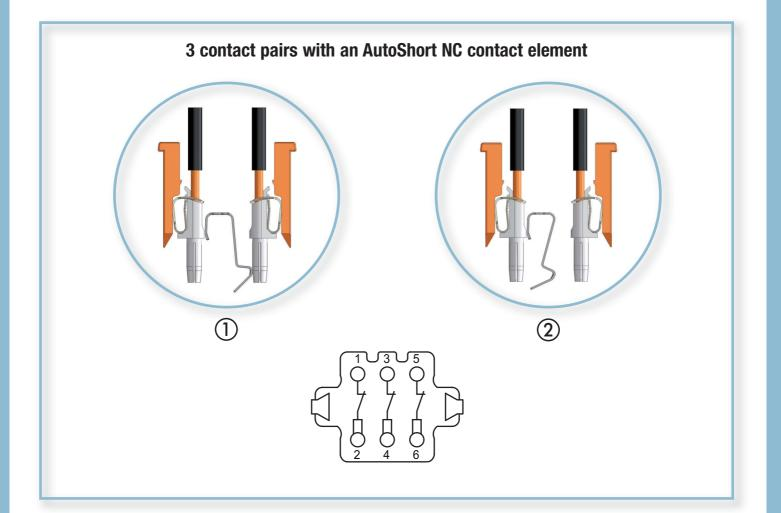
dimensions shown are not binding and may be changed without notice

14

SQUICH®

AutoShort Connector for the interfacing of measuring current transformer





CDSH NC - SQUICH® series

AutoShort connector

ILME developed an innovative connector **suitable for interfacing measuring current transformers** (CTs) with the dedicated electronic measurement processing equipment. Use of such systems is increasing in transformer substations with the diffusion of smart grid concepts due to the growth of self-standing power generation plants (photovoltaic, wind).

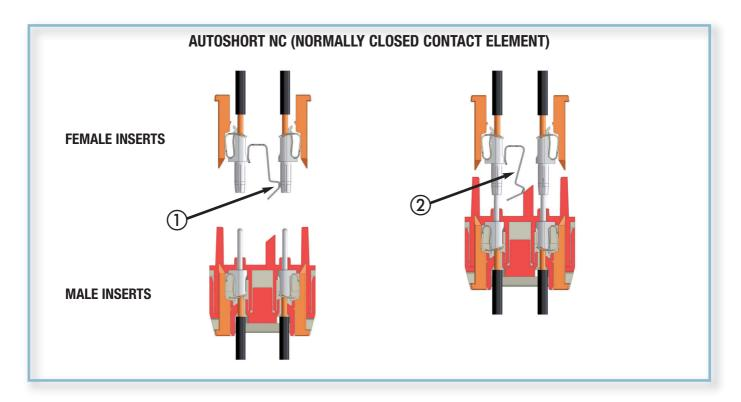
The new CDSH...NC connector has the same dimensions of a 6 poles size "44.27" CSH connector, and it is easy to wire thanks to ILME proprietary SQUICH® tool-less quick connection technology.

Inside the female insert, for each of the three contact pairs 1-2, 3-4 and 5-6, a suitable spring element is foreseen, providing a NC (normally closed) contact between the female contact pair.

Said short-circuit element automatically establishes a short-circuit between the female contact pair while the connector is being unmated, before the complete withdrawal of the corresponding male connector.

This protects the measuring current transformer's secondary windings to which this connector is deemed to be wired, against the high voltage that would arise if the ends of each winding were left open while the primary winding (the power line busbars) are still under load.

During the mating of these specially designed connector inserts, **three corresponding actuator pins realized on the mating face of the male connector**, once the male contacts are already engaged with the corresponding female contacts, **push aside the facing end of the AutoShort NC contact element**, in order to release the short-circuit previously provided. In mated condition the proper termination of the secondary windings of the CT must be provided by the customer's downstream circuit, e.g. by suitable resistors.



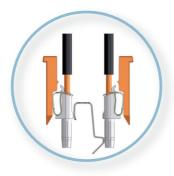
This new **CDSH...NC** connector can be used only for connecting up to three secondary (output) windings of measuring current transformers to specific measuring circuits; on the female side each contact pair is provided with said AutoShort NC contact element, to keep the secondary winding ends shorted while the female connector is not engaged with the male connector, thus avoiding damages to the insulation of the current transformer and consequent hazardous condition for the personnel operating the unmating of the connector while the power busbars are energized. When the female and male connectors are being mated, the short-circuit is released after proper electrical engagement of the two connector halves, thus allowing again current measurement by the dedicated electronic measurement processing equipment wired on the male connector side.

The new connector inserts can be used in size "44.27" connector enclosures, either metal (conductive) or thermoplastics (insulating), with up to IP68 degree of protection (IP66/IP68 with series CG/MG), within enclosures for aggressive environments (series "W") or with up to IP66/IP69 within series T-TYPE HYGIENIC enclosures for hygienic applications.



CDSH NC - SQUICH® series

AutoShort connector



REQUIREMENTS

- > Connections: 3 pairs of contacts (with autoshunt on each pair of female connector), plus protective earth, size 44.27 housings
- > Electrical contacts: 6 spring clamp type contacts with actuator (SQUICH®) made by copper alloy, silver plated
- > Wire gauge range: 0,14 ÷ 2,5 mm² (AWG 26 ÷ 14) for solid or unprepared stranded copperwires,

```
0,14 ÷ 1,5 mm<sup>2</sup> (AWG 26 ÷ 16) for stranded copper wires prepared with ferrules
```

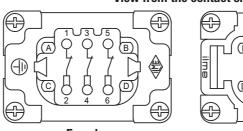
- **)** Temperature range: -40 °C ÷ +125 °C
- **) Rating:** 6A 250V 4kV 3; 6A 500V 4kV 2 according EN 61984 Fault condition (rated short time thermal current): 50A for 1 s
- > Flammability: 94V 0 according to UL 94
- **)** Mating cycles: ≥ 50
-) Contact resistance (connector mated): $\leq 3 \text{ m}\Omega$
-) Insulation resistance: $\geq 10~G\Omega$
- > Degree of protection: IP20 (connector without housing), IP65 or IP66 (connectors in T-TYPE housings), IP66 or more (connectors in ILME metal housings)

PIN ASSIGNMENT

Female inserts with NC shorting contacts between contacts of pairs 1-2, 3-4, 5-6, opening upon with male inserts.

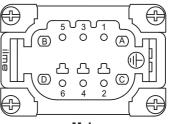
Pin assignment of contacts for the connector is the following:

Pin	Assignment
1	Winding 1 start
2	Winding 1 end
3	Winding 2 start
4	Winding 2 end
5	Winding 3 start
6	Winding 3 end
PE	Protective Earth





View from the contact side



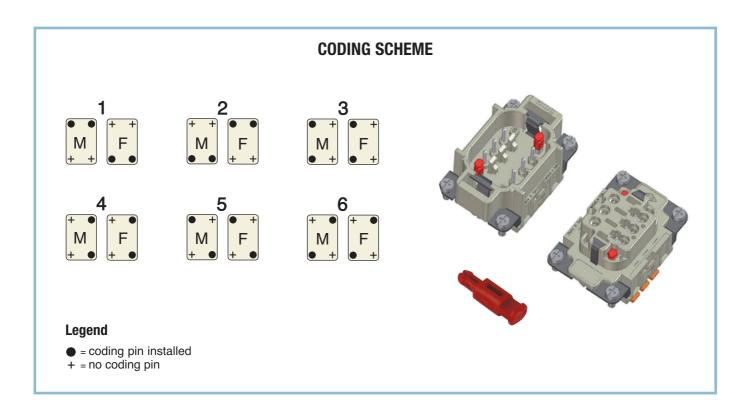
Male



CDSH NC - SQUICH® series

AutoShort connector

Optionally, it is possible to add the four special coding pins **CR CDS** that allow up to 6 different codings, by installing 2 coding pins on the male connector half and correspondingly 2 on the female connector half, according to the coding scheme provided in the following:



The CR CDS coding pins can also be used in combination with other CR 20 / CRM / CRF / CR 72 metal pins instead of insert fixing screws in order to increase the number of possible combinations.

CDSH NC 6 p	oles + 🖶 6A - 250V
enclosures: page: size "44.27" page: C-TYPE IP65/IP66 240 - 243 C7 IP67, single lever 274 V-TYPE IP65/IP66, single lever 280/284 - 286 BIG hoods 304 - 306 T-TYPE IP65 insulating 326 - 327 T-TYPE / V IP66 insulating 336 - 337 HYGIENIC T-TYPE / H IP66/IP69 350 - 351 HYGIENIC T-TYPE / C IP66/IP69, -50 °C 358 - 359 W-TYPE for aggressive environments 373 EMC 392 central lever 404 - 405 IP68 420 - 423 LS-TYPE 450 - 451 panel supports: page: COB 462 - 463 refer to catalogue page CN.16 16	inserts, spring clamp connections with actuator pin, female inserts with NC shorting contacts
description	part No.
spring terminals with actuator button female inserts with female contacts male inserts with male contacts	CDSHF 06 NC CDSHM 06 NC
- characteristics according to EN 61984: 6A 250V 4kV 3 6A 500V 4kV 2 10A with connector mated - insulation resistance: ≥ 10 GΩ - ambient temperature limit: -40 °C +125 °C - made of self-extinguishing thermoplastic resin 94V-0 according to UL 94 - mechanical life: ≥ 50 cycles - contact resistance: ≤ 3 mΩ - NC = Normally Closed	dimensions in mm
Female inserts with NC shorting contacts Image: state inserts Image: state inserts Image: state inserts	 contacts side (front view) F M Image: Second structure - inserts for conductors cross-section: 0,14 - 2,5 mm² - AWG 26 - 14 - for wires with crimped ferrule, useful cross-section: up to 1,5 mm² - AWG 16 - conductors stripping lenght: 911 mm
CR CDS coding pin $4 \xrightarrow{12}{33}$	SQUICH® connections () () () () () () () () () ()

dimensions shown are not binding and may be changed without notice

SQUICH®