Product sheet

Automation technology



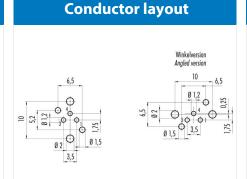
Product

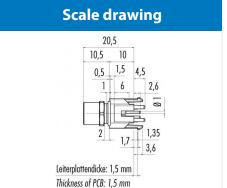
Contacts: 3, Female panel mount connector, straight, 10 mm, with UL

Pole

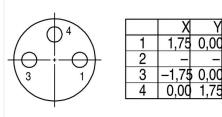
M8 Series 768/718 Area Article number 99 3412 280 03

Illustration





Contact Arrangement



You can find the assembly instruction on the next page.

Technical data

Common values

Connector Design Connector locking system Termination Wire gauge (AWG) Upper temperature Lower temperature

Female panel mount connector screw dip-solder

85 °C -40 °C

Electrical values

Rated voltage 60 V Rated impulse voltage 800 V Pollution degree Overvoltage category Ш Material group Ш Rated current (40°C) 4 A Volume resistivity \leq 3 m Ω EMV compliance not shielded Degree of protection Mechanical operation > 100 mating cycles

Material

Material of contact Contact plating Material of contact body Material of housing

CuSn (Bronze) Au (Gold) PA (UL 94 HB) CuZn (Brass nickel-plated)

Contacts: 3, Female panel mount connector, straight, 10 mm, with UL approval

Product sheet

Automation technology



Product

Pole

Contacts: 3, Female panel mount connector, straight, 10 mm, with UL

approval

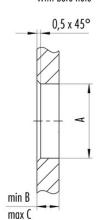
Area Article number

M8 Series 768/718 99 3412 280 03

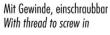
Installation instructions / Mounting cutout

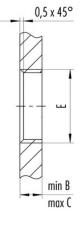
Mit Fläche als Verdrehschutz With flats as anti-rotation device

D



Mit Durchgangsbohrung With bore hole





Gewinde E/thread E	Α	В	C	D
M8 x 0,5	8,1	2,5	4,5	7,1
M10 x 0,75	10,1	2,5	5,0	9,1

Anzugsdrehmoment/Tightening moment 1 Nm