CM enclosures	size "77.27" <b>8</b> 3	30V insulated version
inserts: page:  CME	bulkhead mounting housings with 2 levers	bulkhead mounting housings with single lever
description	part No.	part No.
with one or two levers	CMI 06	CMI 06 L
with lever and cover		CMI 06 LS
panel cut-out for bulkhead mounting housings in mm	dimensions in mm	dimensions in mm
NB: The enclosures ensure IP66 protection (or IP65 for cover versions) rating when mated and locked with the closing levers.  Type 4/4X/12	CMI  153  59  45,5  6	CMI LS  CMI LS  97  115,5  115,5  6

€C 60529

dimensions shown are not binding and may be changed without notice

inserts: **CME** ...... 6+2 (aux) poles + ⊕ 151

insert centre distance: 77,5 x 27 mm

surface mounting housings with 2 levers



## surface mounting housings with single lever

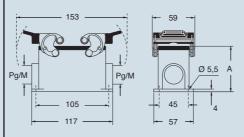


description	part No.	entry Pg	part No.	entry M	part No.	entry Pg	part No.	entry M
with levers with levers with levers, high construction	CMP 06 CMP 06.2	21 21 x 2	MMP 06.25 MMP 06.225 MMAP 06.32 MMAP 06.232 MMAP 06.40 MMAP 06.240	25 x 2 32 x 2 32 x 2 40 40 x 2	CMP 06 L CMP 06 L2	21 21 x 2	MMP 06 L25 MMP 06 L225 MMAP 06 L32 MMAP 06 L232 MMAP 06 L40 MMAP 06 L240	25 x 2 32 32 x 2 40 40 x 2
with lever and cover with lever and cover with lever and cover, high construction					CMP 06 LS CMP 06 LS2	21 21 x 2	MMP 06 LS25 MMP 06 LS225 MMAP 06 LS32 MMAP 06LS232 MMAP 06 LS40 MMAP 06LS240	32 x 2 40

The enclosures ensure IP66 protection (or IP65 for cover versions) rating when mated and locked with the closing levers.

dimensions in mm

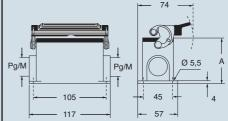
## CMP and MMP - MMAP



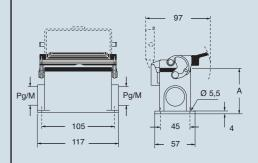
type	Α
CMP / MMP	63
ММДР	81

dimensions in mm

## CMP L and MMP L - MMAP L



## CMP LS and MMP LS - MMAP LS



Α
63
81
63
81

Type US 4/4X/12



dimensions shown are not binding and may be changed without notice



830V - size 77.27

inserts:

**CME** ...... 6+2 (aux) poles + ⊕ 151

insert centre distance: 77,5 x 27 mm

hoods with 4 pegs

page:





hoods with 2 pegs



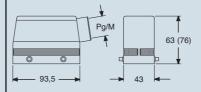


description	part No.	entry Pg	part No.	entry M	part No.	entry Pg	part No.	entry M
with pegs, side entry with pegs, side entry with pegs, side entry, high construction with pegs, side entry, high construction	CMO 06	21	MMO 06.25 MMO 06.32 MMAO 06.32 MMAO 06.40	25 32 32 40	CMO 06 L	21	MMO 06 L25 MMO 06 L32 MMAO 06 L32 MMAO 06 L40	25 32 32 40
with pegs, top entry with pegs, top entry with pegs, top entry, high construction with pegs, top entry, high construction	CMV 06	21	MMV 06.25 * MMV 06.32 MMAV 06.32 MMAV 06.40	25 32 32 40	CMV 06 L	21	MMV 06 L25 MMV 06 L32 MMAV 06 L32 MMAV 06 L40	25 32 32 40

can only be used with a complete cable gland (to be purchased separately)

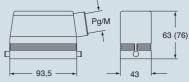
dimensions in mm

## CMO and MMO (MMAO)

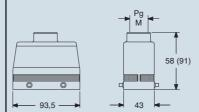


CMO L and MMO L (MMAO L)

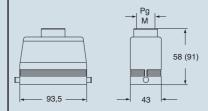
dimensions in mm



# CMV and MMV (MMAV)



# CMV L and MMV L (MMAV L)







dimensions shown are not binding and may be changed without notice



inserts: page: **CME** ...... 6+2 (aux) poles + ⊕ 151

insert centre distance: 77,5 x 27 mm

hoods with 2 levers



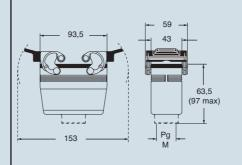
covers



description	part No.	entry Pg	part No.	entry M	part No. (with eyelet)	entry	part No. (with loop)	entry
with levers and gasket, top entry with levers and gasket, top entry, high construction with levers and gasket, top entry, high construction	CMV 06 G	21	MMV 06 G32 MMAV 06 G25 MMAV 06 G32	32 25 32				
with 4 pegs (for enclosures with 2 levers with gasket) with 2 pegs (for enclosures with 1 lever with gasket)					CHC 16 CHC 16 L			
with 2 levers (for hoods with 4 pegs) with 1 lever (for hoods with 2 pegs)							CHC 16 G CHC 16 LG	

dimensions in mm

# CMV G and MMV G (MMAV G)



dimensions in mm

## СНС

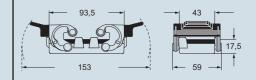


# CHC L

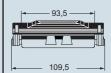


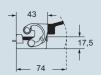


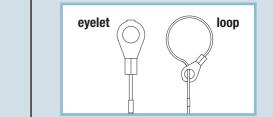
# CHC G



## CHC LG







Type 4/4X/12



dimensions shown are not binding and may be changed without notice