#### **Product sheet**

### Miniature connector




Product Contacts: 24, male panel mount connector Pole

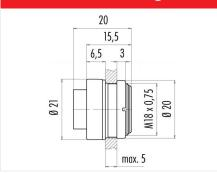
Area Article number

**Bayonet IP40 Series 678** 99 0671 00 24

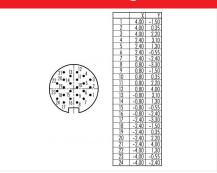
#### Illustration



### **Scale drawing**



### **Contact Arrangement**



You can find the assembly instruction on the next page.

# Technical data

#### **Common values**

Connector Design Connector locking system Termination Wire gauge (mm) Wire gauge (AWG) Cable outlet Upper temperature Lower temperature

Male panel mount connector Bayonet Solder 0.14 mm<sup>2</sup> 26 85 °C -40 °C

#### **Electrical values**

Rated voltage 60 V Rated impulse voltage 500 V Pollution degree Overvoltage category Material group Ш Rated current (40°C) 1 A Volume resistivity  $\leq 3 \text{ m}\Omega$ EMV compliance not shielded IP40 Degree of protection Mechanical operation > 500 mating cycles

#### Material

CuZn (Brass) Material of contact Contact plating Au (Gold) Material of contact body PBT (UL 94 V-0) Material of housing PA (UL 94 V-0)

Contacts: 24, male panel mount connector

### **Product sheet**

## Miniature connector



Product Contacts: 24, male panel mount connector Pole

Area Article number Bayonet IP40 Series 678 99 0671 00 24

