#### **Product sheet**

# **Automation Technology**

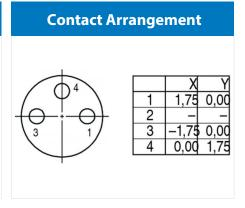


Product Contacts: 3, Female cable connector, shieldable, solder


Area **M8 Series 768** Article number **99 3360 00 03** 

# Illustration

# 



#### **Attenuation characteristics**



You can find the item description and assembly instruction on the next page.

### **Technical data**

#### **General features**

Connector Design
Connector locking system
Termination
Wire gauge (mm)
Wire gauge (AWG)
Cable outlet
Upper temperature
Lower temperature

Cable socket bolted solder 0,25 mm<sup>2</sup> 24 3,5 − 5 mm 85 °C -40 °C

#### **Cable data**

Approval 1 UL listed

#### **Electrical parameters**

Rated voltage 60 V Rated impulse voltage 800 V Pollution degree Overvoltage category Ш Material group Ш Rated current (40°C) 4 A Volume resistivity  $\leq$  3 m $\Omega$ EMV compliance shielded Degree of protection IP67

#### **Material**

Material of contact CuSn (Bronze)
Contact plating Au (gold)
Material of contact body PA (UL 94 HB)

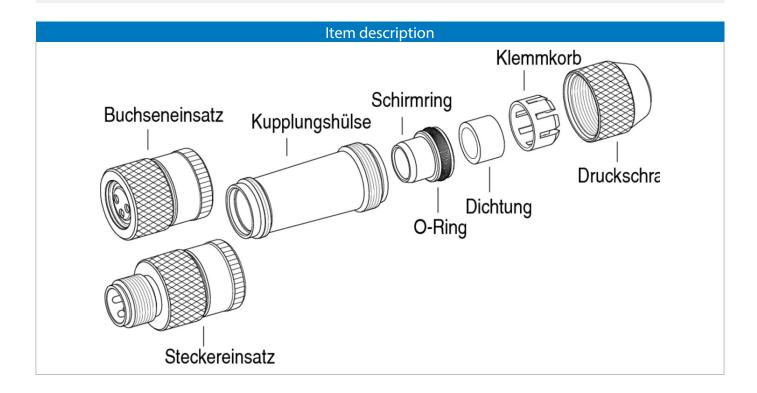
#### **Product sheet**

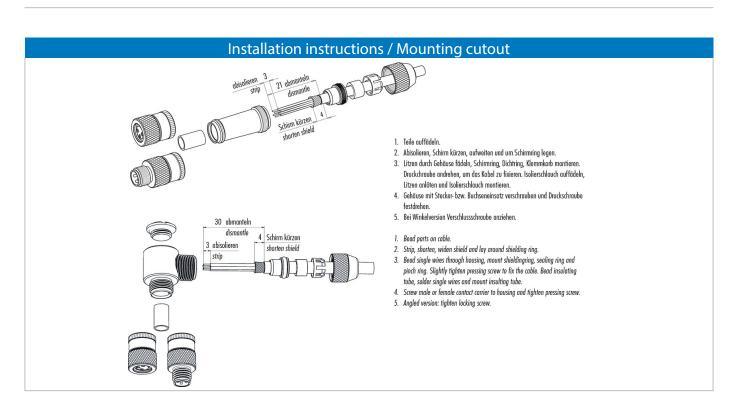
# **Automation Technology**



Product Contacts: 3, Female cable connector, shieldable, solder

Area **M8 Series 768**Article number **99 3360 00 03** 





#### **Product sheet**

# **Automation Technology**



Product Contacts: 3, Female cable connector, shieldable, solder

Area **M8 Series 768** Article number **99 3360 00 03** 

Installation instructions / Mounting cutout			
12 A		Schraubklemmver screw connection	si <b>bö</b> tversion <i>solder version</i>
	Maß A/mm measure A/m	<b>4</b>	3