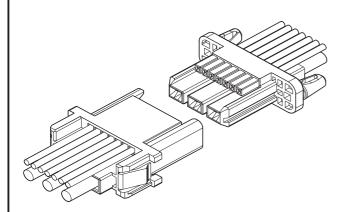


RIJ CONNECTOR

Disconnectable Crimp style Wire-to-wire connectors



This connector is a hybrid type double-row drawer connector with combined signal and power supply circuits to connect the units. In the signal part, the number of parts reduced by connecting the crimping contact directly.

- Space saving
- Panel locking device
- Hybrid type

Specifications -

• Current rating: Signal circuit/2A AC, DC (AWG#24)

Power supply circuit/15A AC, DC (AWG#14)

Voltage rating: Signal circuit/50V AC, DC

Power supply circuit/250V AC, DC

• Temperature range: -25°C to +85°C

(including temperature rise in applying

electrical current)

• Contact resistance:

Signal circuit Initial value/20m Ω max.

After environmental testing/40m Ω max.

Power supply circuit Initial value/10m Ω max.

After environmental testing/30m Ω max.

• Insulation resistance: 1,000M Ω min.

• Withstanding voltage: Signal circuit 500V AC/minute

Power supply circuit 1,500V AC/minute

• Applicable wire: Signal circuit

Conductor size/AWG#28 to #24 Insulation O.D./0.9 to 1.5mm

Power supply circuit

Conductor size/AWG#18 to #14 Insulation O.D./2.0 to 3.6mm

- * Compliant with RoHS.
- * Refer to "General Instruction and Notice when using Terminals and Connectors" at the end of this catalog.
- * Contact JST for details.

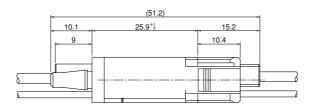
Standards -

Recognized E 60389

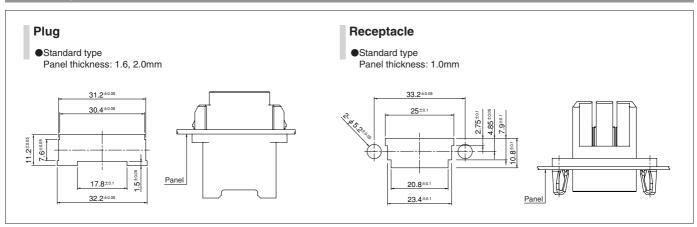
© Certified LR 20812

△ J50102230

Assembly layout



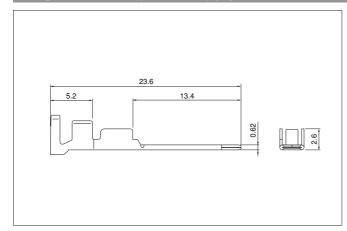
Panel layout



Note: 1. Punch holes in the panel according to the figures shown above. Burrs must be removed.

- 2. The strength of the panel must be considered when punching two or more holes.
- 3. The connector must be inserted from the same side as the hole is punched.

Plug contact for power supply circuit



Model No.	Applica	ble wire	Insulation O.D.	Q'ty / reel
wodel No.	mm²	AWG #	(mm)	
SRWM-61GG-S0.6	0.75~2.0	18~14	2.0~3.6	3,000

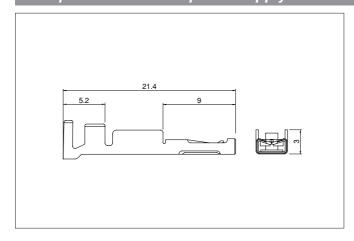
Material and Finish

Copper alloy, nickel-undercoated, Mating part; gold-plated Crimping part; tin-plated (reflow treatment)

RoHS compliance This product displays (LF)(SN) on a label.

Contact	Crimping	Applicator			
Contact		Crimp applicator	Dies	Crimp applicator with dies	
SRWM-61GG-S0.6	AP-K2N	MKS-L	MK/SRPF/M-61-06	APLMK SRPF/M61-06	

Receptacle contact for power supply circuit



Model No.	Applica	ble wire	Insulation O.D.	Q'ty /
woder No.	mm²	AWG #	(mm)	reel
SRWF-61GG-M0.6	0.75~2.0	18~14	2.0~3.6	3,000

Material and Finish

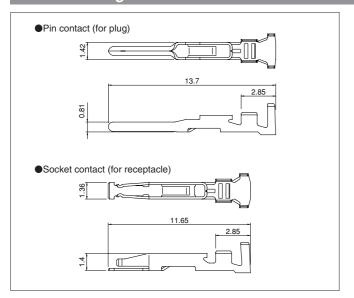
Copper alloy, nickel-undercoated, Mating part; gold-plated Crimping part; tin-plated (reflow treatment)

RoHS compliance This product displays (LF)(SN) on a label.

Contact	Crimping	Applicator			
Contact		Crimp applicator	Dies	Crimp applicator with dies	
SRWF-61GG-M0.6	AP-K2N	MKS-L	MK/SRPF/M-61-06	APLMK SRPF/M61-06	

RIJ CONNECTOR

Contact for signal circuit



Mode	Applicable wire		Insulation O.D.	Q'ty /	
Pin contact	Socket contact	mm²	AWG #	(mm)	reel
RPJ-SP2331	RPJ-SS2331	0.08~0.22	28~24	0.9~1.5	10,000

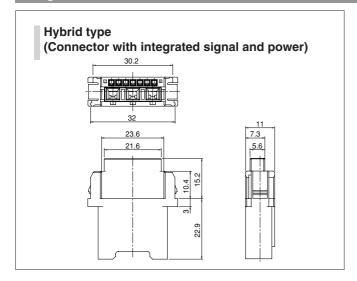
Material and Finish

Phosphor bronze, nickel-undercoated, gold-plated

RoHS compliance

ı	Contact	Crimping	Applicator			
			Crimp applicator	Dies	Crimp applicator with dies	
	RPJ-SP2331	AP-K2N	MKS-L	MK/RPJ-SP/SS2	APLMK RPJ-SP/SS2	
	RPJ-SS2331		_	_	_	

Plug

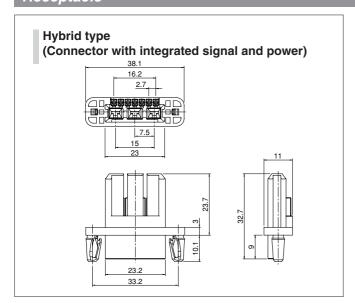


Circu	uits	Model No.	O'ty / hoy	
Power supply	Signal	Model No.	Q'ty / box	
3	7	07P-RIJ-K-3RL	880	
		Material		

PBT · UL94V-0, black

RoHS compliance

Receptacle



Circ	uits	Model No.	Q'ty / box	
Power supply	Signal	Widdel No.	Q ty / DOX	
3	7	07R-RIJ-K-R3FI	880	
		Material		

PBT • UL94V-0, black

RoHS compliance