#### **Product sheet**

### Miniature connector



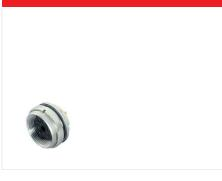
Product Contacts: 24, Female panel mount connector, solder, screwed from front, 24

contacts, with UL approval

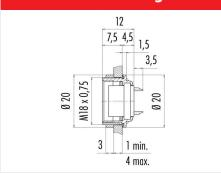
Pole 2

Area Article number M16 IP67 Series 423/723/425 09 0498 80 24

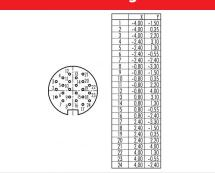
## Illustration



## Scale drawing



### **Contact Arrangement**



### You can find the assembly instruction on the next page.

-40 °C

## **Technical data**

#### **Common values**

Connector Design Connector locking system Termination Wire gauge (mm) Wire gauge (AWG) Upper temperature Lower temperature Female panel mount connector screw Solder 0.14 mm<sup>2</sup> 26 95 °C

#### **Electrical values**

Rated voltage 60 V Rated impulse voltage 500 V Pollution degree Overvoltage category Material group Ш Rated current (40°C) 1 A Volume resistivity  $\leq 3 \text{ m}\Omega$ EMV compliance shielded Degree of protection IP67 > 500 mating cycles Mechanical operation

#### Material

Material of contact Contact plating Material of contact body Material of housing CuSn (Bronze) Au (Gold) PBT (UL 94 V-0) Nickel-plated zinc die casting

Contacts: 24, Female panel mount connector, solder, screwed from front, 24 contacts, gold plated contacts

### **Product sheet**

Pole

## Miniature connector



Product Contacts: 24, Female panel mount connector, solder, screwed from front, 24

contacts, with UL approval

24

Area Article number M16 IP67 Series 423/ 723/ 425 09 0498 80 24

# Installation instructions / Mounting cutout

