#### **Product sheet**

### **Output connector**




Product

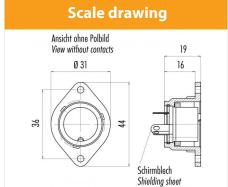
Contacts: 3, Female panel mount connector with shielding sheet

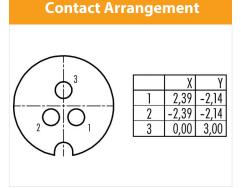
Area Article number Bayonet IP40 Power Series 690 09 0058 70 03

Pole

3







### You can find the item description and assembly instruction on the next page.

## **Technical** data

#### **Common values**

Connector Design Connector locking system Termination Wire gauge (mm) Wire gauge (AWG) Cable outlet Upper temperature Lower temperature Female panel mount connector Bayonet Solder 2.50 mm<sup>2</sup>

14

85 °C -40 °C

#### **Electrical values**

Rated voltage 250 V Rated impulse voltage 2500 V Pollution degree Overvoltage category Ш Material group Ш Rated current (40°C) 10 A Volume resistivity  $\leq 5 \text{ m}\Omega$ EMV compliance not shielded Degree of protection IP40 Mechanical operation > 500 mating cycles

#### **Material**

Material of contact CuSn (Bronze)
Contact plating Ag (Silver)
Material of contact body PBT (UL 94 V-0)
Material of housing PBT (UL 94 V-0)

Contacts: 3. Female panel mount connector with shielding sheet

### **Product sheet**

# **Output connector**



Product Pole Contacts: 3, Female panel mount connector with shielding sheet

Area Article number Bayonet IP40 Power Series 690 09 0058 70 03

