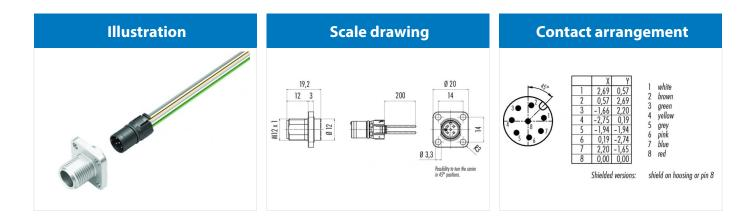
Product data sheet Automation technology - sensors and actuators



Product description

M12-A square male panel mount connector, Contacts: 8, not shielded, single wires, IP67, UL, square

Area Order number M12-A series 713 99 3483 100 08



You can find the assembly instructions on the next page.

Technical data

General values

Connector design

Connector locking system Termination Wire gauge (mm) Wire gauge (AWG) Upper limit temperature Lower limit temperature Customs tariff number

Cable data

Approval 1

square male panel mount connector screw single wires 0.25 mm² 24 85 °C - 40 °C 85369010

UL

Electrical values

Rated current (40 °C) Rated voltage Rated impulse voltage Pollution degree Overvoltage category Insulating material group Insulation resistance EMC compliance Degree of protection Mechanical operation

Material

Contact material Contact plating Contact body material Housing material 2 A 30 V 800 V 3 II $10^{\circ} \Omega$ not shielded IP67 > 100 Mating cycles

CuZn (brass) Au (gold) PA Brass nickel-plated, Zinc die-cast nickel-plated



Product data sheet Automation technology - sensors and actuators



Product description

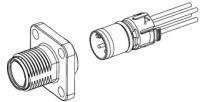
M12-A square male panel mount connector, Contacts: 8, not shielded, single wires, IP67, UL, square

Area Order number M12-A series 713 99 3483 100 08

Assembly instructions / Panel cut-out

Montage:

 Kontakteinsatz in gewünschter Einbaulage in das Gehäuse einführen, bis er sicher einrastet.



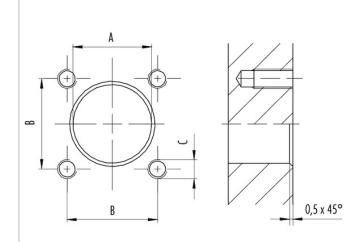
Demontage:

- 1. Rasthebel drücken.
- Gleichzeitig mit einem geeigneten Gegenstand, von der Steckseite aus, den Kontaktkörper herausdrücken, ohne die Kontakte zu beschädigen.

Hinweis:

Bei der Demontage bitte nicht an den Adern ziehen!

Assembly instructions / Panel cut-out



| Gehäuse/housing | A (mm) | B (mm) | C (mm) |
|--------------------|--------|--------|---------------|
| Metall/metal | 12,2 | 14,0 | M3 (4x) |
| Kunststoff/plastic | 20,0 | 20,0 | M3 (4x) |

Voraussetzungen für Schutzart IP67:

- 1. Metallgehäuse: Verwendung von Dichtung, Best.-Nr. 16 0959 000
- 2. Kunststoffgehäuse: Verwendung von Dichtung, Best.-Nr. 16 8091 000
- 3. Gewinde M3 (4x) als Gewindesacklöcher oder Schraubenköpfe abgedichtet

Requirements for Degree of protection IP67:

- 1. Metal housing: Use of sealing, Ordering-No. 16 0959 000
- 2. Plastic housing: Use of sealing, Ordering-No. 16 8091 000
- 3. M3 thread (4x) sealed as a threaded blind holes or screw heads



Product data sheet Automation technology - sensors and actuators



Product description

M12-A square male panel mount connector, Contacts: 8, not shielded, single wires, IP67, UL, square

Area Order number M12-A series 713 99 3483 100 08

Security notices

The connectors are designed for use in plant, control system and electrical equipment. The end user is responsible for checking whether the connectors are suitable for use in other applications.

