#### **Product sheet**

# **Output connector**



Product

Contacts: 9, Male angled connector, (the pin and socket insert counter-rotate in right and left turning models)

**punter-rotate in** Article number

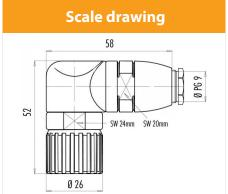
Area

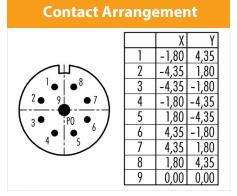
M23 Power Series 623 99 4601 71 09

Pole

9







## You can find the assembly instruction on the next page.

# Technical data

#### **Common values**

Connector Design Connector locking system Termination Wire gauge (mm) Wire gauge (AWG) Cable outlet Upper temperature Lower temperature Male angled connector screw Solder 8x1.5/1x2.5 mm<sup>2</sup> 8x16/1x14 6-10 mm 125°C -20°C

#### **Electrical values**

Rated voltage 300 V Rated impulse voltage 2500 V Pollution degree 3 Overvoltage category П Material group Ш Rated current (40°C) 8x8A/1x20A Volume resistivity  $\leq$  3 m $\Omega$ EMV compliance not shielded Degree of protection IP67 Mechanical operation > 50 mating cycles

### **Material**

Material of contact Contact plating Material of contact body Material of housing CuZn (Brass) Au (Gold) PBT/PA66 CuZn (Brass nickel-plated)

Contacts: 9, Male angled connector, left-turning

#### **Product sheet**

Pole

## **Output connector**

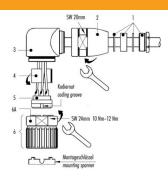


Product Contacts: 9, Male angled connector, (the pin and socket insert counter-rotate in

right and left turning models)

Area Article number M23 Power Series 623 99 4601 71 09

Installation instructions / Mounting cutout



Anzugsdrehmoment für Klemmschraube Kontakteinsatz Pos. 5 mit Schraubkontakten beachten: • max. 0,1 Nm für Schraubkontakte Steckdurchmesser 1 mm • max. 0,2 Nm für Schraubkontakte Steckdurchmesser 2 mm

- Kobelverschrundbung Pos. 1, Adapter Pos. 2 und Winkelkäper Pos. 3 auf das Kobel schieben.
   Kobel-Außenmantel 30 mm adisoileren.
   Falle, Faller und innere bolleurungen abschneiden.
   Uitzen an Kontlake läten, crimpen oder schreuben.
   Uitzen an Kontlake läten, crimpen oder schreuben oder schreuben.
   Uitzen an Kontlake läten, crimpen oder schreuben.
   Uitzen an Kontlake läten sind schreuben.
   Uitzen an Kontlake läten sind schreuben.
   Uitzen an Kontlake

Please note: torque for clamping screw for contact insert (5) with

- riedse note: torque for clamping screw for contact insert (.s screw contacts:

  max. 0.1 Nm for screw contacts with mating dia. 1 mm

  max. 0.2 Nm for screw contacts with mating dia. 2 mm

Date: 2015-06-04 - Page 2 of 2